

Bathing waters of Sweden in 2014

245

199

61 days

2096

73 %

21 Jun to 20 Aug

Total reported

Max season period

Share of bathing waters

with good or excellent

Samples taken

water quality

Coastal

Inland

BWD Report For the Bathing Season 2014 Sweden

The report gives a general overview of information acquired from the reported data, based on provisions of the Bathing Water Directive¹. The reporting process is described below, as well as state and trends of bathing water quality in Sweden.

1. BWD reporting in the season 2014

In 2014 bathing season, 444 bathing waters have been reported in Sweden. For each bathing water, five groups of parameters have been delivered²:

- identification data including name, location, geographic type of bathing water and availability to bathers;
- seasonal data including season start and end, national quality classification in present season, potential management measures and changes in quality;
- monitoring results disaggregated numerical values
 of two microbiological parameters intestinal
 enterococci and Escherichia coli (also known as E.
 coli), recorded at each water sample taken;
- *abnormal situation periods* periods of unexpected situations that have, or could reasonably be expected to have, an adverse impact on bathing water quality and on bathers' health; reporting is optional;
- *short-term pollution periods* identifiable events that adversely affect water quality by faecal contamination; reporting is optional.

The authorities of Sweden report data according to the new BWD (2006/7/EC) since the season 2008. The data for the season 2014 were delivered to the European Commission by **18 December 2014**.

Altogether, **444 bathing waters** have been reported – 2.1% of all bathing waters in Europe. Out of all bathing waters in Sweden, 0.68% have been newly identified in 2014 season. 55% of bathing waters in Sweden are of coastal type; the other 45% are inland. **2096 samples** were taken at bathing waters throughout the season – 5 per bathing water on average.

¹ Directive BWD 2006/7/EC, available at http://eur-lex.europa.eu/LexUriServ/LexUriServ.do?uri=0]:L:2006:064:0037:0051:EN:PDF

² See the BWD Data Dictionary for detailed explanations: http://dd.eionet.europa.eu/datasets/3151#tables

The maximum bathing season period was from 21 June to 20 August, i.e. 61 days altogether. Season duration varies. Detailed information on bathing waters is available from national portal at http://www.havochvatten/badplatsen.

2. Assessment methodology³

During the bathing season, water samples are taken and analysed for two bacteria, *Escherichia coli* and intestinal enterococci which may indicate the presence of pollution, usually originating in sewage or livestock waste. The results of the analysis are used to assess the quality of the bathing waters concerned and to provide information to the public on the quality of the water in the bathing sites concerned.

The monitoring requirements under the New Bathing Water Directive are:

- taking of a pre-season sample (taken shortly before the start of the bathing season) 4;
- a minimum of four samples per season⁵;
- a minimum of one sample per month⁶.

The conditions described above must be met for all bathing waters. If these rules are satisfied, the bathing water is categorised as 'sampling frequency satisfied'. If not all monitoring requirements are fulfilled the bathing water is categorised as 'sampling frequency not satisfied'. 77.7% of bathing waters met the described monitoring requirements set by the Directive, while the rest did not satisfy monitoring requirements or was either new, changed or closed. Table 1 shows the statistics of bathing waters according to satisfied BWD monitoring requirements.

³ The methodology used by the EC and the EEA is described here, while results of assessment by national authorities may somewhat differ. However, the provisions of the Directive should be followed in any case.

⁴ A pre-season sample is taken into account at total number of samples per season.

⁵ Three samples are sufficient if the season does not exceed eight weeks or the region is subject to special geographical constraints.

⁶ If, for any reason, it is not possible to take the sample at the scheduled date, a delay of four extra days is allowed. Thus, the interval between two samples should not exceed 31 + 4 days.

Table 1: Bathing waters in 2014 according to compliance with BWD monitoring provisions

	Count	Share of total [%]
BWs with sampling frequency satisfied and are not new, have no changes		
or were not closed in 2014		
These bathing waters have been monitored according to BWD provisions	345	77.7%
(monitoring frequency satisfied and have pre-season sample. They have		
been quality-classified (excellent, good, sufficient, poor).		
BWs with sampling frequency not satisfied and that are not new, have no		
changes or were not closed in 2014.		
These bathing waters have not been monitored according to BWD	94	21.2%
provisions (monitoring frequency not satisfied). They may be quality-		
classified if there is a reasonable volume of samples available.		
BWs that are new, changed or closed in 2014		
These bathing waters are new or have been subject to changes that could	5	1.1%
affect bathing water quality.		
Total number of bathing waters in 2014	444	100%

Bathing waters where sampling frequency was not satisfied can still be quality assessed if at least four samples per season (three samples if the season does not exceed eight) are available and are more or less equally distributed throughout the season. Assessment of bathing water quality is possible when the bathing water sample dataset is available for four consecutive seasons. Bathing waters are accordingly classified to one of the bathing water quality classes (excellent, good, sufficient, or poor).

The classification is based on pre-defined percentile values for microbiological enumerations, falling in the certain class given in Annex I of the Directive. This defines different limit values for coastal and inland waters.

Quality assessment is not possible for all bathing waters. In these cases, they are instead classified as either:

- not enough samples⁷;
- new8:
- changes⁹:
- closed10.

⁷ Not enough samples have been provided for the 2014 season or throughout the whole assessment period.

⁸ Classification not yet possible because bathing water is newly identified and a complete set of samples is not yet available.

⁹ Classification is not yet possible after changes affecting bathing water quality have been implemented.

¹⁰ Bathing water is closed temporarily or throughout the bathing season.

3. Bathing water quality

The results of the bathing water quality in Sweden throughout the past period are presented in Figure 1 (for coastal bathing waters) and Figure 2 (for inland bathing waters). The previous reports are available on the European Commission's bathing water quality website¹¹ and the European Environment Agency's bathing water website¹².

3.1 Coastal bathing waters

In Sweden, 75.1% of all existing coastal bathing waters met at least sufficient water quality standards in 2014. See Appendix 1 for numeric data.

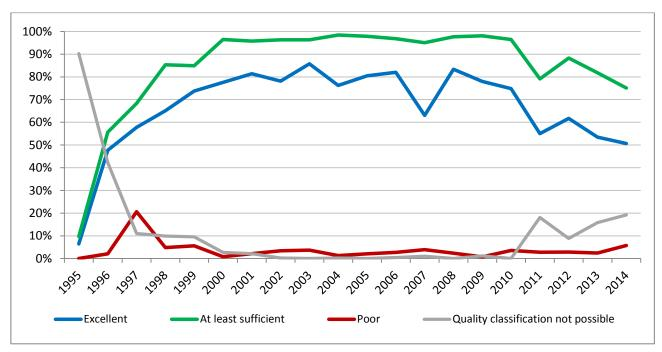


Figure 1: Coastal bathing water quality trend in Sweden. Note: the "At least sufficient" class also includes bathing waters of "Excellent" quality class, the sum of shares is therefore not 100%.

¹¹ http://ec.europa.eu/environment/water/water-bathing/index_en.html

¹² http://www.eea.europa.eu/themes/water/status-and-monitoring/state-of-bathing-water

3.2 Inland bathing waters

78.4% of all existing inland bathing waters met at least sufficient water quality in 2014. See Appendix 1 for numeric data.

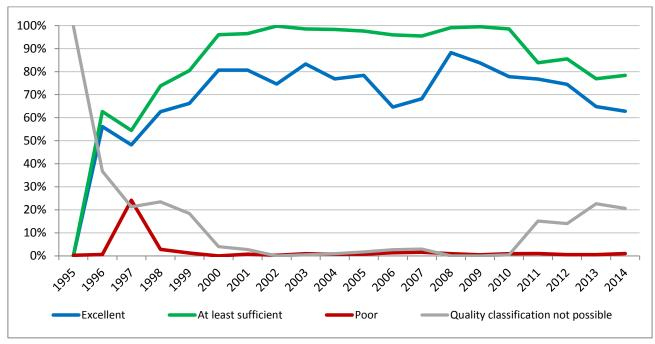


Figure 2: Inland bathing water quality trend in Sweden. Note: the "At least sufficient" class also includes bathing waters of "Excellent" quality class, the sum of shares is therefore not 100%.

4. Information regarding management and other issues

No management measures have been additionally reported by national authorities.

5. Bathing water quality assessment presentation in online viewers

The new legislation requires more effective monitoring and management of bathing waters, greater public participation and improved information dissemination. More on the bathing and other water legislation can be found on the European Commission's website: http://ec.europa.eu/environment/water/index_en.htm.

The bathing water section of the Water Information System for Europe (WISE), which is accessible at the EEA bathing water website (http://www.eea.europa.eu/themes/water/interactive/bathing/state-of-bathing-waters), allows users to view the bathing water quality at more than 21 000 coastal beaches and inland sites across Europe. The data on bathing water quality in 2014 and previous years can also be viewed in WISE bathing water data viewer, an application prepared by TC Vode (http://bwd.eea.europa.eu/). The WISE bathing water quality data viewer combines text and graphical visualisation, providing a quick overview of the bathing water's locations and achieved quality.

Citizens have now access to more bathing water information than ever and are encouraged to make full use of disseminated information.

Appendix 1: Results of bathing water quality in Sweden from 2011 to 2014

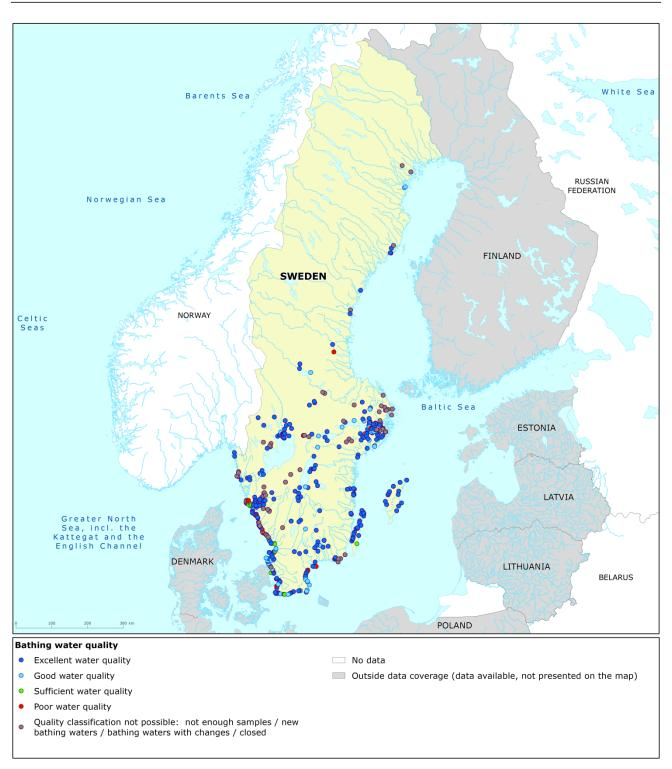
Table 2: Bathing waters in the season 2014 according to quality

	T nu ba w		Excellent quality or compliant with guide values		At least sufficient quality or compliant with mandatory values		Poor quality or non-compliant		Quality classification not possible: not enough samples /new bathing waters/bathing waters with changes/closed	
			No	%	No	%	No	%	No	%
Coastal	2011	249	137	55.0	197	79.1	7	2.8	45	18.1
	2012	248	153	61.7	219	88.3	7	2.8	22	8.9
	2013	247	132	53.4	202	81.8	6	2.4	39	15.8
	2014	245	124	50.6	184	75.1	14	5.7	47	19.2
Inland	2011	198	152	76.8	166	83.8	2	1.0	30	15.2
	2012	200	149	74.5	171	85.5	1	0.5	28	14.0
	2013	199	129	64.8	153	76.9	1	0.5	45	22.6
	2014	199	125	62.8	156	78.4	2	1.0	41	20.6
Total	2011	447	289	64.7	363	81.2	9	2.0	75	16.8
	2012	448	302	67.4	390	87.1	8	1.8	50	11.2
	2013	446	261	58.5	355	79.6	7	1.6	84	18.8
	2014	444	249	56.1	340	76.6	16	3.6	88	19.8

Note: the class "At least sufficient" also includes bathing waters which are of excellent quality, the sum of shares is therefore not 100%.

Appendix 2: Bathing water quality map

Map 1: Bathing waters reported during the 2014 bathing season in Sweden



Source: National boundaries: EEA; Large rivers and lakes: EEA, WFD Article 3; Bathing waters data and coordinates: Swedish authorities