# Reported information on large combustion plants

Information on the database structure and use

**Version 4.1** 





Cover design: EEA

Cover photo: Jorge Franganillo, Creative Commons Attribution 2.0 Generic (https://goo.gl/rgHYk6)

Layout: EEA

## **Acknowledgments**

The compilation of the database and this document was done in cooperation with the European Topic Centre on Air and Climate Change (<a href="http://acm.eionet.europa.eu/">http://acm.eionet.europa.eu/</a>). The main contributors are Lorenz Moosmann and Bernhard Ullrich (Umweltbundesamt-Austria).

The dataflow is managed by Marthe Granger (EEA), please refer to her for further enquiries (marthe.granger@eea.europa.eu).

### About the database

This database contains plant-by-plant data on Large Combustion Plants (LCP) for the years 2004 to 2015 (reported under the LCP Directive 2001/80/EC) and 2016 (reported under the Industrial Emissions Directive 2010/75/EU). The data include rated thermal input, annual energy input and emissions of  $SO_2$ ,  $NO_X$  and dust. In addition, information on derogations under the Industrial Emissions Directive provided.

The data for 2004 to 2012 were reported by EU Member States to the European Commission. Data from 2013 onwards were reported to the EEA. The EEA implemented a two-tiered quality assurance process to identify inconsistences and including a comparison with data reported under the European Pollutant Release and Transfer Register (E-PRTR).

Data reported for the years 2007 to 2012 were checked for consistency/completeness by an external consultant on behalf of the European Commission. For the data of 2004 to 2006, no such checks were carried out and these data may be inconsistent or incomplete in some cases.

## What is new in version 4.1

Version 4 is based on the reporting requirements of Article 72.3 of the Industrial Emissions Directive (IED). Compared to the previous version, additional fuels have been introduced. Information on derogations under the IED is also included, whereas information on derogations under the LCP Directive are no longer included in this database.

Version 4.1 is an update of Version 4.0, which was published on 4 May 2018. In this updated version, various additions and corrections were made, based on quality checks and feedback from reporting countries.

# **Table of contents**

Acknowledgments	
About the database	2
What is new in version 4.1	
Table of contents	3
1 Content of the EEA dataservice entry	4
2 User friendly tables with yearly data	5
3 Complete MS Access database	6
The data model	
Tables and fields	
Overview query	
Metadata	

## 1 Content of the EEA dataservice entry

The EEA dataservice is the section of the EEA website where datasets are made available to the public. The permanent link to the dataset on Large combustion plants is this one: https://www.eea.europa.eu/ds\_resolveuid/DAT-149-en

The link always presents the latest version available but the user can also navigate to older versions using the relevant option in the fiche (see Figure 1). Figure 2 provides an overview of the various files that are offered in the fiche of the latest version of the dataset.

Figure 1 Option in the navigation panel to browse dataset versions

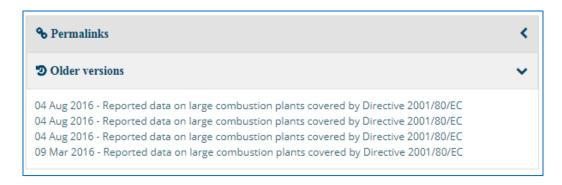
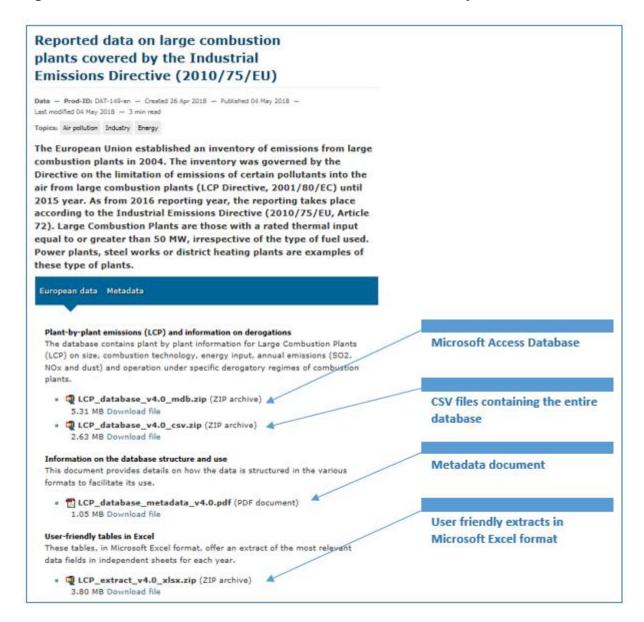


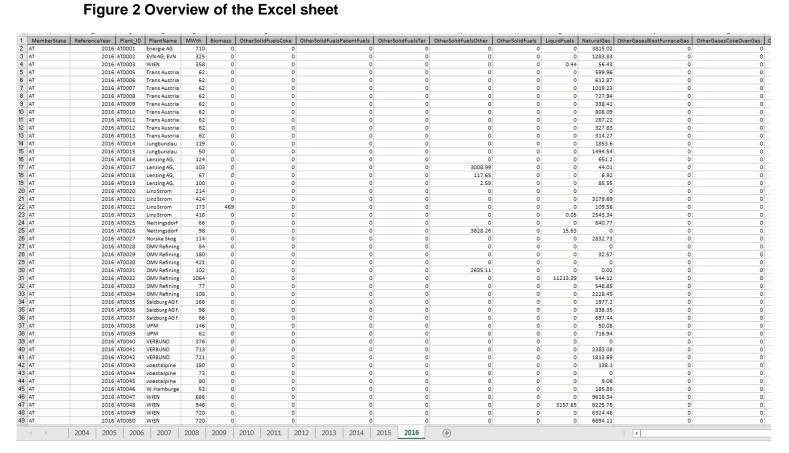
Figure 1 Overview of the content of the fiche of this dataset entry



# 2 User friendly tables with yearly data

The user-friendly tables are an extract of the database containing the most relevant fields and provided in Excel format. It extracts the data for each year in an independent sheet. This presentation of the data is meant to help those users who are not familiar with Microsoft Access. As depictied in Figure 2, the tab control at the bottom of the Excel window allows to browse the different years. The coulums are filtered so that the user can e.g. define a specific set of countries or restrict the sizes of the plants presented. The sheet for 2016 contains more categories of fuel as the reporting requirement distinguished further on this aspect.

Figure 2 Overview of the Excel sheet



#### 3 Complete MS Access database

The European dataset is provided in its complete version in Microsoft Access data format. This section outlines the strtucture of the data, the interpretation of the data fields and the metadata of the file.

#### The data model

The database consists of 7 tables. Its structure is shown in the figure below. The table 1\_BasicData contains one entry for each Member State and each year. The table 2\_Plant contains entries for each individual plant and year.

Tables 3 to 6 contain corresponding entries for each plant and year included in table 2 Plant. Table 5 Desulphurisation contains either one or more entries for each plant and year. Table 7 contains information on plants which are subject to derogations under the Industrial Emissions Directive 2010/75/EU (IED). This information was collected during the year 2017 and was not updated in 2018.

2\_Plant 3\_PlantDetails 1\_BasicData 🖁 ID 🖁 ID 🖁 ID \_ FK Plant ID FK BasicData ID Internal Report ID ≡ ≣ PlantName PlantName MemberState Plant ID Plant\_ID ReferenceYear MWth Internal Reported P NumberOfPlants **EPRTRNationalId** DateOfStartOfOperatio \_\_ Organization City Address1 4\_EnergyInputAndTotalEmi... 🖁 ID 7\_IED\_Derogations FK\_Plant\_ID ₹ ID PlantName FK\_Unique\_Plant\_I Plant\_ID PlantName **Biomass** Art\_32\_TNP\_dero OtherSolidFuelsCoke Art\_32\_TNP\_dero Art\_32\_TNP\_dero Art\_33\_opt-out\_pl 5 Desulphurisation \_ FK\_Plant\_ID ≡ PlantName PlantID ApplicableMonth DesulphurisationRate 6\_UsefulHeat 🖁 ID FK Plant ID PlantID UsefulHeatProportion

Figure: Structure of the LCP database v4.0

The field "ID" in table 1\_BasicData is the foreign key for table 2\_Plant. The field "ID" in table 2\_Plant is the foreign key for tables 3 to 7. The IDs and foreign keys are in "hidden mode" in the Access data tables. The field "Unique\_Plant\_ID" in table 2\_Plant is the foreign key for table 7. All fields in the various tables are described below.

#### Tables and fields

The LCP database contains the following tables and fields:

#### Fields in Table 1\_BasicData

- ID (AutoValue, hidden field): Key for this table
- xml file and release timestamp
- Member State (Text): Two-letter ISO2 country code
- Reference Year (Number): Year which the inventory data refers to
- NumberOfPlants (Number): number of plants reported by a Member State in a given year
- Organization (Text): Name of the organization reporting the data
- Address1, City, State, PostalCode, NameOfDepartmentContactPerson, Phone, Email (Text): Contact details of the reporting organization

#### Fields in Table 2\_Plant

- ID (AutoValue, hidden field): Key for this table
- FK\_BasicData\_ID (Text, hidden field): Foreign key, linking each entry in Table 2\_Plant to the corresponding year and Member State in table 1\_BasicData
- PlantName (Text): Name of the plant
- Plant\_ID (Text): Identifier of the plant which stays the same over time. It consists of the two-letter country code and a four-digit number.
- EPRTRNationalID (Text): National identifier of the E-PRTR Facility associated with the plant
- City, Region, PostalCode, CountryCide, BuildingNumber, StreetName (Text): Address details of the plant.
- Longitude (Text): Geographical longitude of the plant (in decimal degrees)
- Latitude (Text): Geographical latitude of the plant (in decimal degrees)
- FacilityName (Text): Name of the E-PRTR Facility associated with the plant
- Comments (Text): Comments by the reporting authority

#### Fields in Table 3 PlantDetails

- ID (AutoValue, hidden field): Key for this table
- FK\_Plant\_ID (Text, hidden field): Foreign key, linking each entry in Table 3\_PlantDetails to the corresponding plant in table 2\_Plant
- PlantName (Text): Name of the plant
- Plant\_ID (Text): Identifier of the plant which stays the same over time. It consists of the two-letter country code and a four-digit number.
- MWth (Number): Rated thermal input of the plant (megawatts thermal MWth)
- DateOfStartOfOperation (Text): Date when the plant started operating
- Refineries (True/false): This entry is true where the plant is part of a refinery
- OtherSector (Text): Name of the plant's sector (other than refinery)
- Operating Hours (Number): Operating hours of the LCP
- Comments (Text): Comments by the reporting authority
- TypeOfCombustionPlant (Text): Main type of combustion plant
- TypeOfCombustionPlantFurtherDetails (Text): Further details
- Derogation (Text): If the plant is subject to a derogation, the corresponding Article of the IED is provided here.

#### Fields in Table 4\_EnergyInputAndTotalEmissionsToAir

- ID (AutoValue, hidden field): Key for this table
- FK\_Plant\_ID (Text, hidden field): Foreign key, linking each entry in Table 4 to the corresponding plant in table 2\_Plant
- PlantName (Text): Name of the plant
- Plant\_ID (Text): Identifier of the plant which stays the same over time. It consists of the two-letter country code and a four-digit number.
- Biomass (number): Total biomass energy input of the plant in the reporting year (TJ)
- OtherSolidFuelsCoke (number): Total energy input of coke of the plant in the reporting year (TJ)
- OtherSolidFuelsPatentFuels (number): Total energy input of patent fuels of the plant in the reporting year (TJ)
- OtherSolidFuelsTar (number): Total energy input of tar of the plant in the reporting year (TJ)
- OtherSolidFuelsOther (number): Total energy input of other solid fuels of the plant in the reporting year (TJ)

- OtherSolidFuels (number): Total energy input of other solid fuels of the plant in the reporting year (TJ) used in 2004-2015, when "other solid fuels" were not subdivided into several categories.
- LiquidFuels (number): Total liquid fuel energy input of the plant in the reporting year (TJ)
- NaturalGas (number): Total natural gas energy input of the plant in the reporting year (TJ)
- OtherGasesBlastFurnaceGas (number): Total energy input of blast furnace gas of the plant in the reporting year (TJ)
- OtherGasesCokeOvenGas (number): Total energy input of coke oven gas of the plant in the reporting year (TJ)
- OtherGasesFurnaceGas (number): Total energy input of furnace gas of the plant in the reporting year (TJ)
- OtherGasesLPG (number): Total energy input of LPG of the plant in the reporting year (TJ)
- OtherGasesOxygenSteel (number): Total energy input of oxygen steel gas of the plant in the reporting year (TJ)
- OtherGasesRefineryGas (number): Total energy input of refinery gas of the plant in the reporting year (TJ)
- OtherGasesOther (number): Total energy input of other gases of the plant in the reporting year (TJ)
- OtherGases (number): Total energy input of other gases of the plant in the reporting year (TJ) used in 2004-2015, when "other gases" were not subdivided into several categories.
- Coal (number): Total coal energy input of the plant in the reporting year (TJ)
- Lignite (number): Total lignite energy input of the plant in the reporting year (TJ)
- Peat (number): Total peat energy input of the plant in the reporting year (TJ)
- SO2 (number): Total of SO<sub>2</sub> emissions of the plant in the reporting year (t)
- NOx (number): Total of NO<sub>x</sub> emissions of the plant in the reporting year (t)
- Dust (number): Total of dust emissions of the plant in the reporting year (t)

#### Fields in Table 5\_Desulphurisation

- ID (AutoValue, hidden field): Key for this table
- FK\_Plant\_ID (Text, hidden field): Foreign key, linking each entry in Table 5 to the corresponding plant in table 2\_Plant
- PlantName (Text): Name of the plant
- Plant\_ID (Text): Identifier of the plant which stays the same over time. It consists of the two-letter country code and a four-digit number.
- ApplicableMonth (Text): Three-character abbreviation of the month for which information on desulphurization is reported.
- DesulphurisationRate (Number): Desulphurisation rate (between 0 and 1).
- SulphurContent (Text): SulphurContent of the fuel (between 0 and 1).
- Technical Justification (Text): Technical justification of the non-feasibility of applying with the limit values.

#### Fields in Table 6\_UsefulHeat

- ID (AutoValue, hidden field): Key for this table
- FK\_Plant\_ID (Text, hidden field): Foreign key, linking each entry in Table 6 to the corresponding plant in table 2\_Plant
- PlantName (Text): Name of the plant
- Plant\_ID (Text): Identifier of the plant which stays the same over time. It consists of the two-letter country code and a four-digit number.
- UsefulHeatProportion (Number): Proportion of useful heat (between 0 an 1).

#### Fields in Table 7\_IED\_Derogations

- ID (AutoValue, hidden field): Key for this table
- FK\_Unique\_Plant\_ID (Text): Foreign key, linking each entry in Table 6 to the corresponding plant in table 2\_Plant
- PlantName (Text): Name of the plant
- Art\_32\_TNP\_derogation\_for\_SO2 (True/false): This entry is true if the plant is included in a Transitional National Plan according to Article 32 of the Industrial Emissions Directive 2010/75/EU for SO2
- Art\_32\_TNP\_derogation\_for\_NOx (True/false): This entry is true if the plant is included in a Transitional National Plan according to Article 32 of the Industrial Emissions Directive 2010/75/EU for NOx
- Art\_32\_TNP\_derogation\_for\_dust (True/false): This entry is true if the plant is included in a Transitional National Plan according to Article 32 of the Industrial Emissions Directive 2010/75/EU for dust
- Art\_33\_opt-out\_plant (True/false): This entry is true if a limited lifetime derogation according to Article 33 of the Industrial Emissions Directive 2010/75/EU applies
- Art\_33(3) (True/false): This entry is true if a limited lifetime derogation for plants in small isolated systems according to Article 33(3) of the Industrial Emissions Directive 2010/75/EU applies
- Art\_34\_small\_isolated\_system (True/false): This entry is true if an exemption from compliance with emission limit values for plants in small isolated systems according to Article 34 of the Industrial Emissions Directive 2010/75/EU applies
- Art\_35\_district\_heating\_plant (True/false): This entry is true if an exemption from compliance with emission limit values for district heating plants according to Article 35 of the Industrial Emissions Directive 2010/75/EU applies
- Comment (Text): Comments by the reporting authority

#### **Overview query**

The database also contains a query which combines tables 1, 2, 3 and 4, in order to allow for a display of data from several tables.

The query can be found under "Queries" – "Overview". It combines the following fields: Member State – Reference year – Plant ID – PlantName – Rated Thermal Input ("MWth") – Energy inputs (biomass, other solid fuels, liquid fuels, natural gas, other gases) – Emissions (SO2, NOX, dust) – Refineries – OtherSector.

Note: The overview query contains the main fuels only. It does not provide the more detailed categories of solid fuels and "other gases" used in 2016. In order to display and work with these fuels, please go directly to table 4\_EnergyInputAndTotalEmissionsToAir.

#### Metadata

**Reporting obligation:** Summary of emission inventory for large combustion plants (LCP), Art. 4.(4) and 15.(3) - <a href="http://rod.eionet.europa.eu/obligations/9">http://rod.eionet.europa.eu/obligations/9</a> and Reporting on Combustion Plants under Art. 72 of the IED (2010/75/EU) - <a href="http://rod.eionet.europa.eu/obligations/756">http://rod.eionet.europa.eu/obligations/756</a>

**Temporal coverage:** 2004 – 2016

**Geographic coverage:** Austria, Belgium, Bulgaria, Croatia (from 2010), Cyprus, Czech Republic, Denmark, Estonia, Finland, France, Germany, Greece, Hungary, Ireland, Italy, Latvia, Lithuania, Luxembourg, Malta, Netherlands, Poland, Portugal, Romania, Slovakia, Slovenia, Spain, Sweden, United Kingdom, Kosovo (UNSCR 1244/99; for 2014-2016).

#### **Units:**

Total energy input, related to net calorific value (TJ/year)  $SO_2$ ,  $NO_X$  and dust emissions (t/year) Rated thermal input (MWth)